
## Discover the Enchanting World of Easy Irish and Celtic Session Tunes for String Banjo



The allure of Irish and Celtic music has captivated hearts for centuries, and the string banjo has become an integral part of its captivating melodies. This article aims to guide you through the enchanting realm of easy Irish and Celtic session tunes for string banjo, unlocking a treasure trove of timeless tunes accessible even to novice players.



### Easy Irish and Celtic Session Tunes For 5-String Banjo: Best-Loved Jigs and Reels

★ ★ ★ ★ ★ 5 out of 5
Language: English
File size: 39918 KB
Print length: 98 pages



#### **Origins of Irish and Celtic Music**

The origins of Irish and Celtic music can be traced back to ancient traditions, with roots in Gaelic folklore and mythology. Over the centuries, this vibrant musical heritage has evolved, incorporating influences from diverse cultures. The distinctive melodies, intricate rhythms, and heartfelt lyrics evoke a sense of history, culture, and emotions.

#### The String Banjo in Irish and Celtic Music

The string banjo, known for its bright, jangly sound, found its way into Irish and Celtic music in the early 20th century. It quickly became an indispensable instrument in traditional sessions, accompanying fiddles, flutes, and accordions. The banjo's rhythmic drive and ability to provide harmonic support make it an essential part of the lively atmosphere of these gatherings.

#### **Easy Irish and Celtic Session Tunes for Beginners**

For aspiring banjo players eager to join the musical camaraderie of Irish and Celtic sessions, we present a curated selection of beginner-friendly tunes:

#### 1. The Dublin Reel

This lively reel is a fantastic to Irish banjo playing. Its straightforward melody and steady rhythm make it an accessible choice for beginners.

#### 2. The Irish Washerwoman

A traditional Irish jig, "The Irish Washerwoman" features a jaunty tune and a catchy rhythm. Its repetitive pattern allows beginners to practice their fingerpicking technique.

#### 3. The Sally Gardens

This haunting air, often associated with Celtic folklore, showcases the banjo's ability to evoke emotion. Its gentle melody is perfect for exploring fingerpicking and harmonics.

#### 4. The Blackthorn Stick

A spirited reel, "The Blackthorn Stick" introduces syncopated rhythms and melodic variations. It's a great tune to develop timing and finger coordination.

#### 5. The Wild Rover

A popular Irish folk song, "The Wild Rover" is ideal for practicing strumming and accompanying vocals. Its lively melody and familiar lyrics make it a crowd-pleaser.

#### **Essential Techniques for Irish and Celtic Banjo**

To master the art of Irish and Celtic banjo playing, it's crucial to grasp a few fundamental techniques:

#### 1. Fingerpicking

Fingerpicking involves using the thumb and index, middle, and ring fingers to pluck the strings. It's an essential technique for creating the intricate melodies and embellishments characteristic of Irish banjo.

#### 2. Strumming

While fingerpicking forms the backbone of Irish banjo playing, strumming also plays a vital role. Learn basic strumming patterns to accompany songs and provide rhythmic support during sessions.

#### 3. Rolls

Rolls are rapid-fire picking patterns that add excitement and ornamentation to Irish banjo playing. Start with basic rolls like the forward roll and the double thumb roll, and gradually work your way up to more complex variations.

#### 4. Harmonics

Harmonics are unique sounds created by touching the strings lightly at specific nodal points. They add a shimmering, ethereal quality to Irish and Celtic melodies.

#### Tips for Joining an Irish or Celtic Session

If you're ready to take your banjo skills to the next level, consider attending an Irish or Celtic music session. Here are a few tips:

#### 1. Be a good listener.

Sessions are a collaborative experience, so listen attentively to other musicians and adapt your playing accordingly.

#### 2. Play confidently, but be humble.

Remember that everyone makes mistakes. Embrace the imperfections and learn from your fellow musicians.

#### 3. Know the tunes.

Familiarize yourself with common session tunes to avoid feeling lost during the gathering.

#### 4. Be respectful and have fun.

Sessions are a celebration of music and community. Respect others, enjoy the atmosphere, and let the music flow.


The world of Irish and Celtic session tunes for string banjo is an enchanting one, filled with timeless melodies, rich traditions, and opportunities for musical camaraderie. Whether you're a novice or an experienced player, embrace the joy of exploring this vibrant musical genre. By honing your techniques, learning the tunes, and immersing yourself in the session experience, you'll not only master the banjo but also become part of a vibrant musical tapestry that has captivated generations. So grab your banjo, find a session near you, and let the music take you on an unforgettable journey.



## Easy Irish and Celtic Session Tunes For 5-String Banjo: Best-Loved Jigs and Reels


★★★★★ 5 out of 5
Language: English
File size: 39918 KB
Print length: 98 pages





# The Double Lives of Black Women in America: Navigating the Intersections of Race, Gender, and Class

Black women in America lead complex and multifaceted lives, juggling multiple roles and identities while navigating the often-intersecting challenges...



## Banging My Billionaire Boss: A Love Story for the Ages (or at Least the Next Few Hours)

Chapter 1: The Interview I was nervous. Really nervous. I mean, I was about to interview for my dream job, the one that I had been working towards for years. I had...