
# The Complete Guide to Starting and Maintaining a Bee Colony

Honey bees are fascinating creatures that play a vital role in our ecosystem. They are responsible for pollinating over 90% of the world's flowering plants, which means they are essential for the production of food and other agricultural products. In addition, honey bees produce honey, which is a delicious and nutritious food. Beekeepers can also sell honey and other bee products to generate income.



 Ant Farm: Complete Guide To Starting And Maintaining

 A Colony

 ★ ★ ★ ★ ★ ▲

 4.2 out of 5

 Language
 : English

 File size
 : 20289 KB

 Text-to-Speech
 : Enabled

 Screen Reader
 : Supported



: 53 pages

: Enabled

Enhanced typesetting : Enabled

Print length

Lending

If you're interested in starting a bee colony, this guide will provide you with everything you need to know. We'll cover everything from choosing the right location to harvesting your first honey. So what are you waiting for? Let's get started!

#### **Choosing the Right Location**

The first step in starting a bee colony is choosing the right location. Beehives should be placed in a sunny location that is protected from the wind. They should also be near a water source, such as a pond or stream. If you live in a cold climate, you may need to provide your bees with a heated shelter during the winter months.

## **Getting Started**

Once you've chosen a location, you'll need to purchase a beehive and some bees. You can purchase bees from a local beekeeper or online. When you receive your bees, they will be in a package that includes a queen bee and several worker bees. You'll need to install the bees in their hive according to the instructions that came with the package.

Once your bees are installed, you'll need to feed them and provide them with water. You can purchase bee feed from a local beekeeper or online. You should also provide your bees with a shallow dish of water that is filled with rocks or marbles. This will help to prevent the bees from drowning.

### Maintaining Your Colony

Once your colony is established, you'll need to maintain it on a regular basis. This includes feeding your bees, providing them with water, and checking for pests and diseases. You should also inspect your hive regularly to make sure that the queen bee is still alive and that the colony is growing strong.

If you notice any problems with your colony, you should contact a local beekeeper or veterinarian for assistance. They will be able to help you diagnose and treat any problems that you may be experiencing.


#### **Harvesting Your Honey**

Once your colony has been established for a year or two, you can begin harvesting honey. Honey is produced by bees when they collect nectar from flowers. The nectar is then stored in the hive and converted into honey. To harvest honey, you will need to remove the honeycombs from the hive and extract the honey. You can do this using a honey extractor or a simple strainer.

Honey is a delicious and nutritious food that can be enjoyed in many different ways. You can eat it on its own, add it to yogurt or oatmeal, or use it to sweeten tea or coffee. Honey is also a great natural sweetener for baking.

Beekeeping is a rewarding and challenging hobby that can provide you with a variety of benefits. Honey bees are fascinating creatures that play a vital role in our ecosystem. By starting and maintaining a bee colony, you can help to protect these important insects and enjoy the sweet rewards of their labor.

If you're interested in learning more about beekeeping, there are many resources available online and in your local community. You can also join a local beekeeping club to learn from experienced beekeepers.




# Ant Farm: Complete Guide To Starting And Maintaining A Colony

4.2 out of 5
: English
: 20289 KB
: Enabled
: Supported
etting : Enabled

Print length Lending : 53 pages : Enabled





## The Double Lives of Black Women in America: Navigating the Intersections of Race, Gender, and Class

Black women in America lead complex and multifaceted lives, juggling multiple roles and identities while navigating the often-intersecting challenges...



# Banging My Billionaire Boss: A Love Story for the Ages (or at Least the Next Few Hours)

Chapter 1: The Interview I was nervous. Really nervous. I mean, I was about to interview for my dream job, the one that I had been working towards for years. I had...