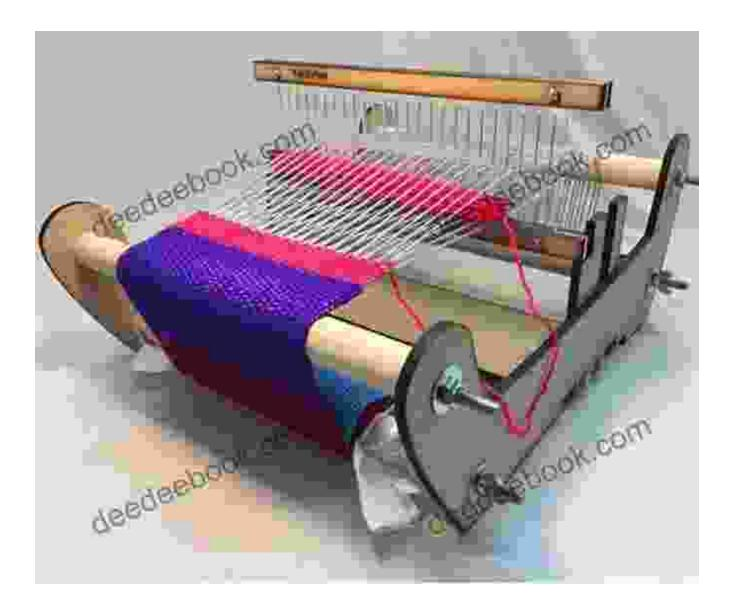
Weaving Looms: A Comprehensive Guide for Beginners and Experts



Weaving is a versatile and rewarding craft that can be enjoyed by people of all ages. With a loom, you can create beautiful fabrics, clothing, and other textiles. In this article, we will provide a comprehensive guide to weaving looms, covering everything from the basics to advanced techniques.

Types of Weaving Looms

There are many different types of weaving looms, each with its own unique features. The most common types of looms include:



Weaving Looms: Weaving Looms Simple and Detail Tutorials: Weaving Looms Guidebook by Edith Blöcher A out of 5 Language English

Language	i	English
File size	;	23234 KB
Text-to-Speech	;	Enabled
Screen Reader	;	Supported
Enhanced typesetting	:	Enabled
Print length	:	55 pages
Lending	:	Enabled



- Frame looms are the most basic type of loom. They consist of a frame with two parallel beams, called the warp beam and the cloth beam. The warp threads are wound onto the warp beam, and the weft threads are passed through the warp threads to create the fabric.
- Floor looms are larger than frame looms and are typically used for weaving larger pieces of fabric. They have a similar design to frame looms, but they are mounted on a stand so that the weaver can stand while working.
- Tapestry looms are used for weaving tapestries. They have a vertical frame with two parallel beams, called the warp beam and the weft beam. The warp threads are wound onto the warp beam, and the weft threads are passed through the warp threads to create the tapestry.
- Handlooms are small, portable looms that can be used for weaving small pieces of fabric. They are typically used by artisans in developing

countries.

Choosing a Weaving Loom

When choosing a weaving loom, it is important to consider your needs and budget. If you are a beginner, you may want to start with a frame loom. These looms are relatively inexpensive and easy to use. If you are more experienced, you may want to consider a floor loom or a tapestry loom. These looms are more expensive, but they offer more features and capabilities.

Getting Started with Weaving

Once you have chosen a loom, you can begin learning how to weave. There are many resources available to help you get started, including online tutorials, books, and classes. You can also find many helpful tips and tricks by joining a weaving group or online forum.

Weaving Techniques

There are many different weaving techniques that you can use to create different patterns and textures. Some of the most common weaving techniques include:

- Plain weave is the most basic weaving technique. It is created by passing the weft threads over and under the warp threads in a regular pattern.
- Twill weave is a more complex weaving technique that creates a diagonal pattern. It is created by passing the weft threads over and under the warp threads in a staggered pattern.

- Satin weave is a weaving technique that creates a smooth, lustrous surface. It is created by passing the weft threads over and under multiple warp threads at a time.
- Jacquard weave is a weaving technique that allows you to create intricate patterns. It is created by using a special device called a jacquard head to control the warp threads.

Advanced Weaving Techniques

Once you have mastered the basic weaving techniques, you can begin to learn more advanced techniques. These techniques include:

- Double weave is a weaving technique that creates two layers of fabric at the same time. It is created by using two sets of warp threads and two sets of weft threads.
- Pile weave is a weaving technique that creates a raised surface. It is created by passing the weft threads over and under the warp threads in a way that creates loops.
- Brocade weave is a weaving technique that creates a raised pattern on the surface of the fabric. It is created by using different colors of weft threads to create the pattern.

Weaving Projects

Once you have mastered the basic weaving techniques, you can begin to create your own weaving projects. Some popular weaving projects include:

- Scarves
- Blankets

- Clothing
- Tapestries
- Home décor


Weaving is a versatile and rewarding craft that can be enjoyed by people of all ages. With a loom, you can create beautiful fabrics, clothing, and other textiles. In this article, we have provided a comprehensive guide to weaving looms, covering everything from the basics to advanced techniques. We hope that this article has inspired you to learn more about weaving and to start creating your own beautiful weavings.



Weaving Looms: Weaving Looms Simple and Detail Tutorials: Weaving Looms Guidebook by Edith Blöcher


🛨 🚖 🚖 🛧 4 ou	t of 5
Language	: English
File size	: 23234 KB
Text-to-Speech	: Enabled
Screen Reader	: Supported
Enhanced typesetting	: Enabled
Print length	: 55 pages
Lending	: Enabled





The Double Lives of Black Women in America: Navigating the Intersections of Race, Gender, and Class

Black women in America lead complex and multifaceted lives, juggling multiple roles and identities while navigating the often-intersecting challenges...



Banging My Billionaire Boss: A Love Story for the Ages (or at Least the Next Few Hours)

Chapter 1: The Interview I was nervous. Really nervous. I mean, I was about to interview for my dream job, the one that I had been working towards for years. I had...